Central Hill Country Housing Report

May 2024



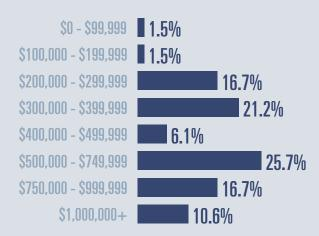
Median price

\$527,500

+8.8%

Compared to May 2023

Price Distribution



Active listings 3 1 3 % 570 in May 2024





Days on market

Days on market 94
Days to close 15

Total 109

5 days less than May 2023

Months of inventory

11.4

Compared to 9.6 in May 2023

About the data used in this report







Blanco County Housing Report

May 2024



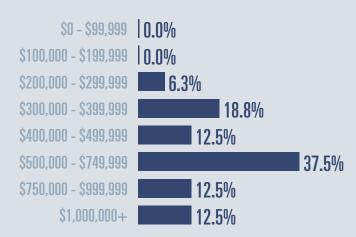
Median price

\$544,100

119.9[%]

Compared to May 2023

Price Distribution





Closed sales
54.6



Days on market

Days on market 60
Days to close 24

Total 84

5 days less than May 2023

Months of inventory

17 in May 2024

12.6

Compared to 12.5 in May 2023

About the data used in this report







Gillespie County Housing Report

May 2024



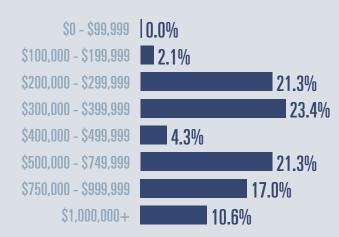
Median price

\$478,452

+7.6[%]

Compared to May 2023

Price Distribution





346 in May 2024



49 in May 2024



Days on market

Days on market 103
Days to close 12

Total 115

10 days less than May 2023



Months of inventory

10.7

Compared to 7.9 in May 2023

About the data used in this report







Kimble County Housing Report

May 2024

Price Distribution



Median price \$504,000

+236[%]

Compared to May 2023

\$0 - \$99,999		50.0%
\$100,000 - \$199,999	0.0%	
\$200,000 - \$299,999	0.0%	
\$300,000 - \$399,999	0.0%	
\$400,000 - \$499,999	0.0%	
\$500,000 - \$749,999	0.0%	
\$750,000 - \$999,999		50.0%
\$1,000,000+	0.0%	



Active listings

+171₄%

19 in May 2024



Closed sales

100%

2 in May 2024



Days on market

Days on market 166
Days to close 38

Total 204

156 days more than May 2023



Months of inventory

20.7

Compared to 7.6 in May 2023

About the data used in this report







Mason County Housing Report

May 2024



Median price \$630,000

+350%

Compared to May 2023

Price Distribution

	0.0%	\$0 - \$99,999
	0.0%	\$100,000 - \$199,999
	0.0%	\$200,000 - \$299,999
	0.0%	\$300,000 - \$399,999
	0.0%	\$400,000 - \$499,999
100.0%		\$500,000 - \$749,999
	0.0%	\$750,000 - \$999,999
	0.0%	\$1,000,000+





Closed sales

0%

1 in May 2024



Days on market

Days on market 62
Days to close 0

Total 62

15 days less than May 2023



Months of inventory

10.8

Compared to 15.7 in May 2023

